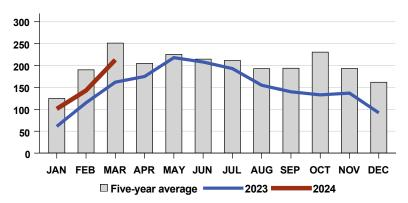
Housing Market Update for the Federal Riding of: Coquitlam--Port Coquitlam

Home sales

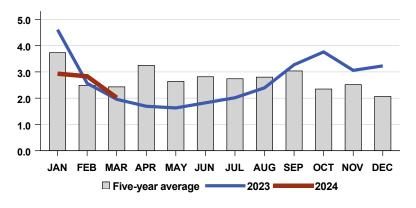


Home sales are currently trending above levels from the same time last year but 15.2% below the five-year average.

Active listings are sitting above levels from the same time last year but 7.8% below the five-year average.



Months of inventory



Months of inventory are about on par with levels from the same time last year and on par with the five-year average. The number of months of inventory is the number of months it would take to sell current inventories at the current rate of sales activity.

Average price \$1,200,000 \$1,200,000 \$1,100,000 \$1,100,000 \$1,000,000 \$1,000,000 \$900,000 \$900,000 \$800,000 \$800,000 \$700,000 \$700,000 \$600,000 \$600,000 Jan 2019 Jan 2021 Jan 2022 Jan 2023 Jan 2024 Jan 2025 Jan 2020



Home sales generate significant economic activity and taxes and fees for the government

Estimated Spin-Off Spending per Transaction¹ British Columbia



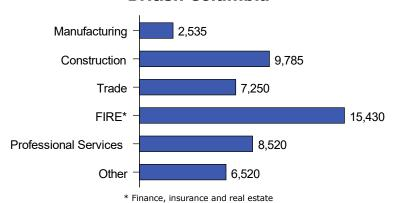
^{*} Includes financial, legal, real estate appraisal, survey & other professional services

¹ Economic Benefits Generated by Home Sales and Purchases Over MLS® Systems Across Canada

Buying and selling homes generates fees to professionals such as lawyers, appraisers, real estate agents, surveyors, etc. Home buyers typically also buy new appliances or furnishings and renovate their new home to meet their specific household needs. Spin-off spending on these services and goods averaged \$89,133 per transaction from 2020 to 2022 in British Columbia.

Average Annual Jobs Created by Home Sales² British Columbia

Employment resulting from home sales is also significant. Resale housing activity created an estimated 50,040 jobs annually in British Columbia from 2020 to 2022.



² Economic Benefits Generated by Home Sales and Purchases Over MLS® Systems Across Canada

Average Annual Government Revenues Generated from Home Sales (\$millions)³ British Columbia



* Newly built and substantially renovated homes
3 Government Revenues Related to Home Sales and Purchases Over MLS® Systems Across Canada

Home sales also produce substantial tax revenues for federal, provincial and municipal governments. From 2020 to 2022 these government revenues averaged about \$4.6 billion annually in British Columbia.

