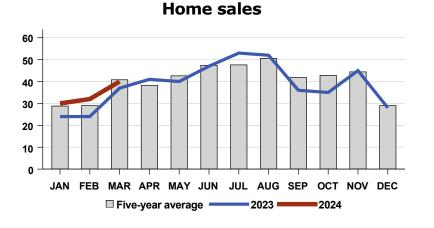
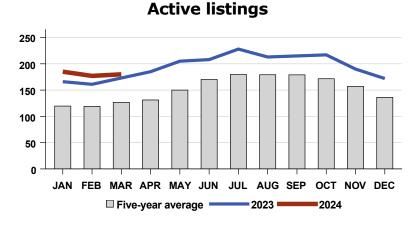
Housing Market Update for the Federal Riding of: Charlottetown



Home sales are currently trending above levels from the same time last year and on par with the five-year average.

Active listings are sitting on par with levels from the same time last year and 42.2% above the five-year average.



Months of inventory

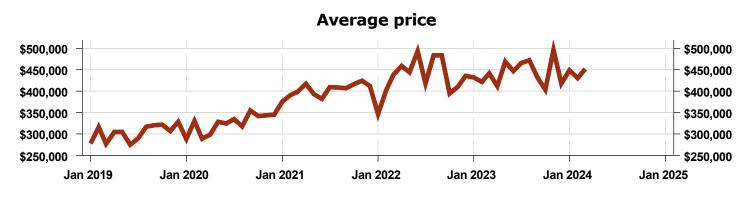
JAN FEB MAR APR MAY JUN JUL AUG SEP OCT NOV DEC

2023

2024

Five-year average —

Months of inventory are about on par with levels from the same time last year and 1 months above the five-year average. The number of months of inventory is the number of months it would take to sell current inventories at the current rate of sales activity.





8.0

6.0

4.0

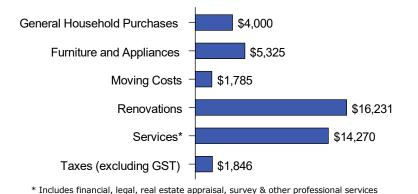
2.0

0.0

The trademarks MLS®, Multiple Listing Service® and the associated logos are owned by The Canadian Real Estate Association (CREA) and identify the quality of services provided by real estate professionals who are members of CREA.

Home sales generate significant economic activity and taxes and fees for the government

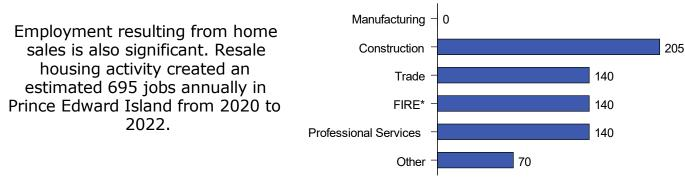
Estimated Spin-Off Spending per Transaction¹ Atlantic provinces



¹ Economic Benefits Generated by Home Sales and Purchases Over MLS® Systems Across Canada

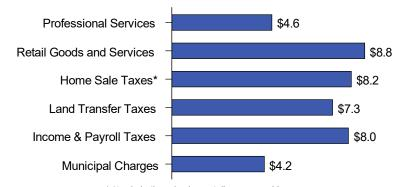
Buying and selling homes generates fees to professionals such as lawyers, appraisers, real estate agents, surveyors, etc. Home buyers typically also buy new appliances or furnishings and renovate their new home to meet their specific household needs. Spin-off spending on these services and goods averaged \$43,457 per transaction from 2020 to 2022 in Atlantic provinces.

Average Annual Jobs Created by Home Sales² Prince Edward Island



* Finance, insurance and real estate ² Economic Benefits Generated by Home Sales and Purchases Over MLS® Systems Across Canada

Average Annual Government Revenues Generated from Home Sales (\$millions)³ Prince Edward Island



Home sales also produce substantial tax revenues for federal, provincial and municipal governments. From 2020 to 2022 these government revenues averaged about \$41.1 million annually in Prince Edward Island.

* Newly built and substantially renovated homes ³ Government Revenues Related to Home Sales and Purchases Over MLS® Systems Across Canada

