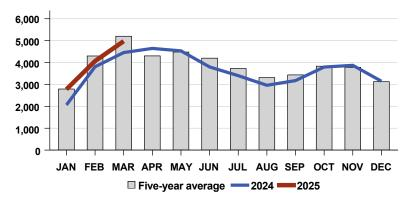
Housing Market Update for the Federal Riding of: Saint-Léonard—Saint-Michel

Home sales



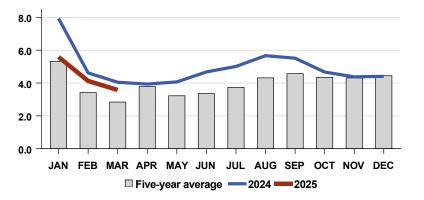
Home sales are currently trending above levels from the same time last year and on par with the five-year average.

Active listings are sitting on par with levels from the same time last year and 27.6% above the five-year average.

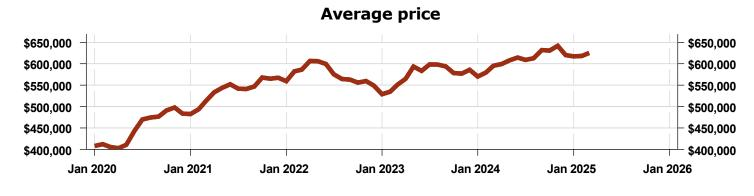


JAN FEB MAR APR MAY JUN JUL AUG SEP OCT NOV DEC

0



Months of inventory are about on par with levels from the same time last year and 0.7 months above the five-year average. The number of months of inventory is the number of months it would take to sell current inventories at the current rate of sales activity.

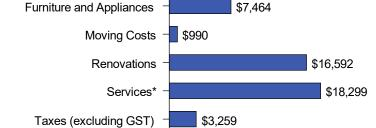




The trademarks MLS®, Multiple Listing Service® and the associated logos are owned by The Canadian Real Estate Association (CREA) and identify the quality of services provided by real estate professionals who are members of CREA.

Home sales generate significant economic activity and taxes and fees for the government

Estimated Spin-Off Spending per Transaction¹ Quebec General Household Purchases - \$3,989

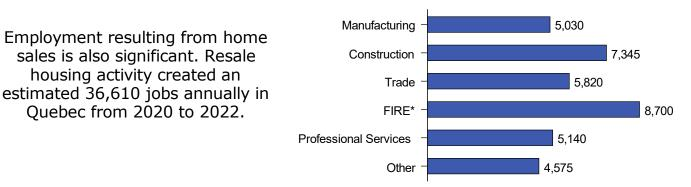


* Includes financial, legal, real estate appraisal, survey & other professional services

Buying and selling homes generates fees to professionals such as lawyers, appraisers, real estate agents, surveyors, etc. Home buyers typically also buy new appliances or furnishings and renovate their new home to meet their specific household needs. Spin-off spending on these services and goods averaged \$50,593 per transaction from 2020 to 2022 in Quebec.

¹ Economic Benefits Generated by Home Sales and Purchases Over MLS® Systems Across Canada

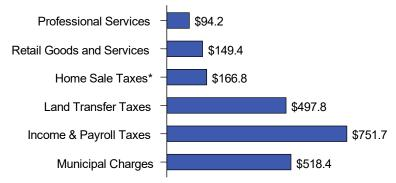
Average Annual Jobs Created by Home Sales² Quebec



* Finance, insurance and real estate

² Economic Benefits Generated by Home Sales and Purchases Over MLS® Systems Across Canada

Average Annual Government Revenues Generated from Home Sales (\$millions)³ Quebec



Home sales also produce substantial tax revenues for federal, provincial and municipal governments. From 2020 to 2022 these government revenues averaged about \$2.2 billion annually in Quebec.

³ Government Revenues Related to Home Sales and Purchases Over MLS® Systems Across Canada



^{*} Newly built and substantially renovated homes