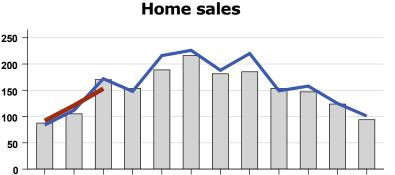
Housing Market Update for the Federal Riding of: Saskatoon--Grasswood



FEB MAR APR MAY JUN JUL AUG SEP OCT NOV DEC

2023

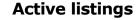
2024

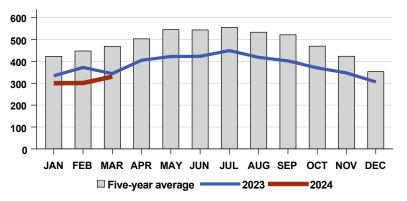
Home sales are currently trending below levels from the same time last year and 10.1% below the five-year average.

Active listings are sitting on par with levels from the same time last year and 29.5% below the five-year average.

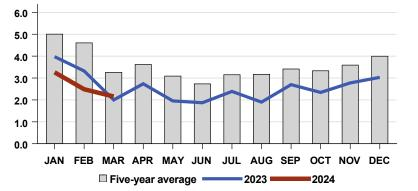
🗆 Five-year average 💻

JAN

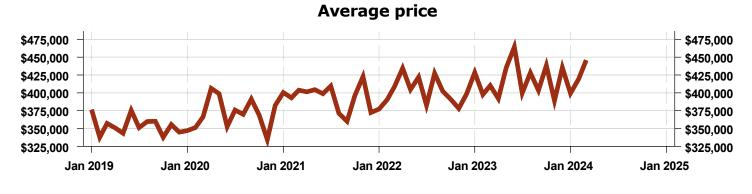




Months of inventory



Months of inventory are about on par with levels from the same time last year and 1.1 months below the five-year average. The number of months of inventory is the number of months it would take to sell current inventories at the current rate of sales activity.





The trademarks MLS®, Multiple Listing Service® and the associated logos are owned by The Canadian Real Estate Association (CREA) and identify the quality of services provided by real estate professionals who are members of CREA.

Home sales generate significant economic activity and taxes and fees for the government

Estimated Spin-Off Spending per Transaction¹ Prairie provinces

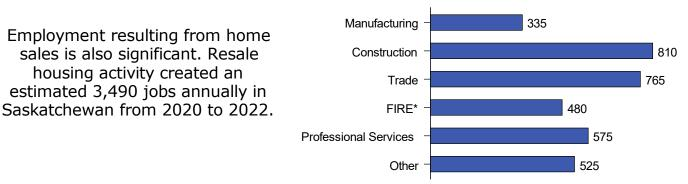


generates fees to professionals such as lawyers, appraisers, real estate agents, surveyors, etc. Home buyers typically also buy new appliances or furnishings and renovate their new home to meet their specific household needs. Spin-off spending on these services and goods averaged \$50,920 per transaction from 2020 to 2022 in Prairie provinces.

Buving and selling homes

* Includes financial, legal, real estate appraisal, survey & other professional services ¹ Economic Benefits Generated by Home Sales and Purchases Over MLS® Systems Across Canada

Average Annual Jobs Created by Home Sales² Saskatchewan



* Finance, insurance and real estate ² Economic Benefits Generated by Home Sales and Purchases Over MLS® Systems Across Canada

Average Annual Government Revenues Generated from Home Sales (\$millions)³ Saskatchewan



Home sales also produce substantial tax revenues for federal, provincial and municipal governments. From 2020 to 2022 these government revenues averaged about \$282.2 million annually in Saskatchewan.

* Newly built and substantially renovated homes

³ Government Revenues Related to Home Sales and Purchases Over MLS® Systems Across Canada

